

Model: EIR1NT-03ET, EIR1NF-03ET, EIS1NT-03ET, EIS1NF-03ET

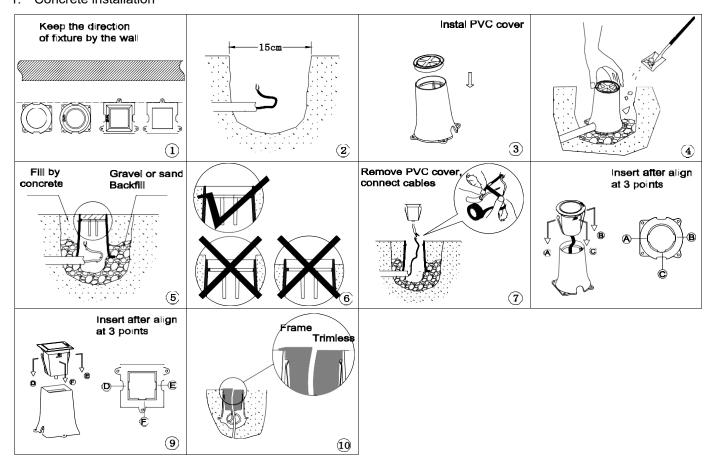
Safety Instructions:

To reduce the risk of fire, electrical shock and injuries to persons:

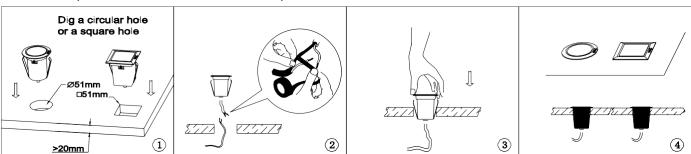
- 1. Read all instructions before installing.
- 2. Turn off power at main switch before installing or modifying the system.
- 3. A qualified electrician must install fixture only.
- 4. Retain instruction for future maintenance reference.

Mounting:

1. Concrete installation



2. Recessed (Not suitable for the trimless fixture)



Licensed by "WAC" trademark holder - WAC LIGHTING, USA

Chinese Marketing Headquarters : WAC Lighting (Shanghai) Co, Ltd.

Address China factory Address : 14,Lane 299, Bi Sheng Road, Shanghai 201204,China

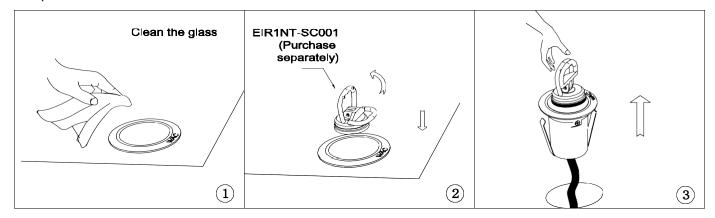
: Manufactured WAC Lighting (Dongguan) Co, Ltd.

: 390, Qingfeng Road, Qingxi Town, Dngguan, Guangdong. Postal code: 523653

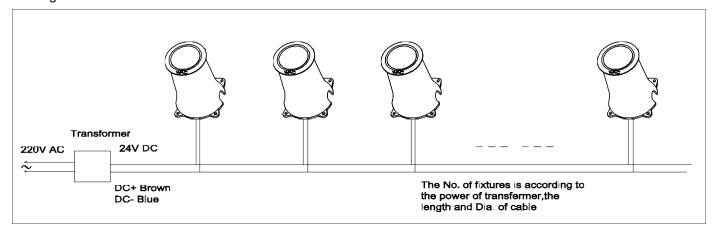


Model: EIR1NT-03ET, EIR1NF-03ET, EIS1NT-03ET, EIS1NF-03ET

3. Repair



4. Wiring



5. The relation of the fixtures' QTY. ,the transformer 's power, the length and Dia. of cable show as below:

Serial No	Power of trans (W)	Dia. (mm²)	Length (m)	The QTY of fixtures (PCS)
1	100	1.0	50	20
2	100	1.0	40	22
3	100	1.0	30	24
4	100	1.0	20	26
5	100	1.0	10	28

Note:

- The transformer can full load at this sheet; the no. reduce according to the ability of transformer.
- 2. The calculation about the QTY of fixture: the 40pcs fixtures can connect on a cable on one of the conditions: The power is up to 200W; the Dia. Is up to 2.0 mm².

Licensed by "WAC" trademark holder - WAC LIGHTING, USA Chinese Marketing Headquarters : WAC

: WAC Lighting (Shanghai) Co, Ltd.

Address

China factory

Address

: 14,Lane 299, Bi Sheng Road, Shanghai 201204,China

: Manufactured WAC Lighting (Dongguan) Co, Ltd.

: 390, Qingfeng Road, Qingxi Town, Dngguan, Guangdong. Postal code: 523653