WAC

Installation instructions Models: EP5SI/EP6SI/EP7SI EP5LI/EP6LI/EP7LI

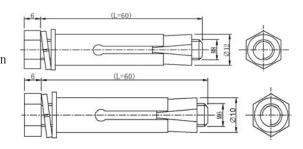
Installation Declaration:

Please read the instructions carefully before installation;
Please professional electrician installation;

3. To avoid the risk of electric shock, please make sure to turn off the power supply before installation and maintenance;

4. The installation of lamps and lanterns should follow the

- corresponding local laws and regulations;
- 5. Suitable for indoor and outdoor installation;
- 6 , Keep the manual for reference. .

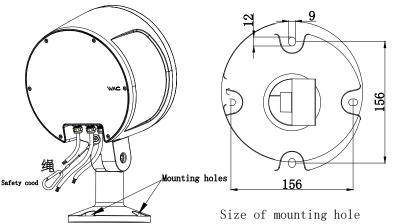


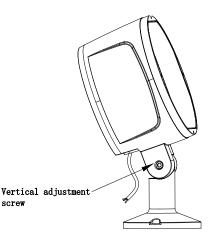
M6/M8 screw size reference diagram

Note: all installation and replacement or maintenance operation before the need to cut off the power

Installation of lamps and lanterns:

-, Installation of lamps and lanterns:



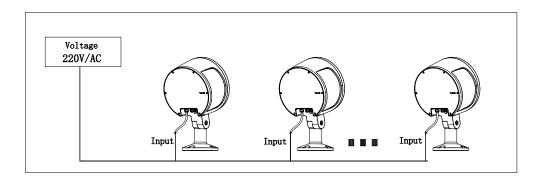


1. Secure the luminaire with a suitable expansion bolt (M6 or m8) through the illustrated mounting hole (After the installation of lamps and lanterns find a fixed place to fix the safety rope)

 \equiv , Wiring and control adjustment

2. LAMP illumination angle adjustment: with Hexagon Wrench adjust screw, turn the lamp to the required angle can be (vertical direction before 30 degrees, after 90 degrees adjustable)

3. Power input for: AC220V, product for non-dimming version wiring schematic, Power Input Line label affixed logo: Fire Line L, Zero Line N, ground wire



Licensed by "WAC" trademark holder - WAC LIGHTING, USA Chinese Marketing Headquarters

Address

Address

China factory

Address

: WAC Lighting (Shanghai) Co, Ltd.

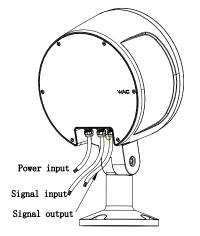
: 14,Lane 299, Bi Sheng Road, Shanghai 201204,China

: Manufactured WAC Lighting (Dongguan) Co, Ltd.

: 390, Qingfeng Road, Qingxi Town, Dngguan, Guangdong. Postal code: 523653



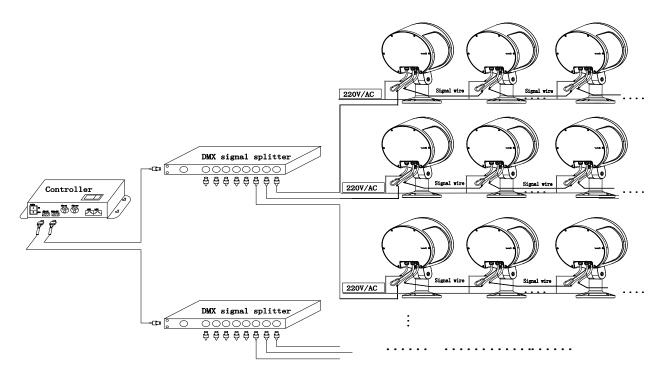
Installation instructions Models: EP5SI/EP6SI/EP7SI EP5LI/EP6LI/EP7LI



DMX512 Signal Wire labeling Yellow-green Wire: Gnd Ground wire Red Wire: DMX Signal input+ Black Wire: DMX Signal input4. Power input: AC220V, product for DMX512 dimming lamps wiring: Note:

a:Connect the power input wire of each luminaire, the connection of the wire should be waterproof;

b:Lamps and lanterns can be connected together by signal lines, each DMX signal amplifier contains lamps, recommended no more than 10 is appropriate;



Note:

1. Cable cable is not included, need to use waterproof 3-core cable, cable diameter of ϕ 5- ϕ 9mm (The mark on the connector: firewire L, Zero Wire N, ground wire \bigoplus);

2. The glass shield must be replaced if damage is found during installation;

3. When the glass cover is damaged and replaced, the guest can only use the glass cover provided by our company.

Licensed by "WAC" trademark holder - WAC LIGHTING, USA	
Chinese Marketing Headquarters	: WAC Lighting (Shanghai) Co, Ltd.
Address	: 14,Lane 299, Bi Sheng Road, Shanghai 201204,China
China factory	: Manufactured WAC Lighting (Dongguan) Co, Ltd.
Address	: 390, Qingfeng Road, Qingxi Town, Dngguan, Guangdong. Postal code: 523653